

## **Dentons Flashpoint** Daily Global Situation Report

February 23, 2021

## **Global Situation Update: February 23, 2021**

## KEY TAKEAWAYS

Canada's House of Commons declares that China is committing genocide in Xinjiang.

The US surpassed grim milestone of 500,000 coronavirus deaths. Brazil's currency slides after Bolsonaro moved to replace Petrobras's CEO, raising fears of more state intervention.

#### WHAT WE'RE WATCHING

The measure passed by Canada's parliament declaring that China is committing genocide in China also called on the International Olympic Committee to move the 2022 Winter Olympics from Beijing. The Canadian motion is just the beginning of boycott calls around the 2022 Winter Olympics, which is becoming an increasingly salient symbol of protest against China.

Note: This report is based on sources and information deemed to be true and reliable, but Dentons makes no representations to same.

## Global

# Confirmed coronavirus cases globally surpassed 111.7 million, with deaths at 2.47 million.

- Avian influenza (bird flu) in Europe is now • approaching levels last seen in 2016. Asia is also experiencing outbreaks of the same highly pathogenic H5N8 strain. Russia said over the weekend it has registered the first case of A(H5N8) bird flu being passed to humans from birds in seven workers at a poultry plant, raising concern that the virus could **mutate** into a human-to-human disease. The disease tends to start in autumn, carried by migrating wild birds on their way from Asia to Europe.
- A new survey by Education Finance Watch found that two-thirds of lower-middle income countries have cut their **public education spending** since the start of the pandemic.



## **COVID-19 Vaccine**

In the first study to examine the effects of a nationwide vaccination campaign, Scottish researchers found that the first doses of the Pfizer and AstraZeneca vaccines reduced hospitalization among the elderly by 85 percent and 94 percent, respectively in Britain.

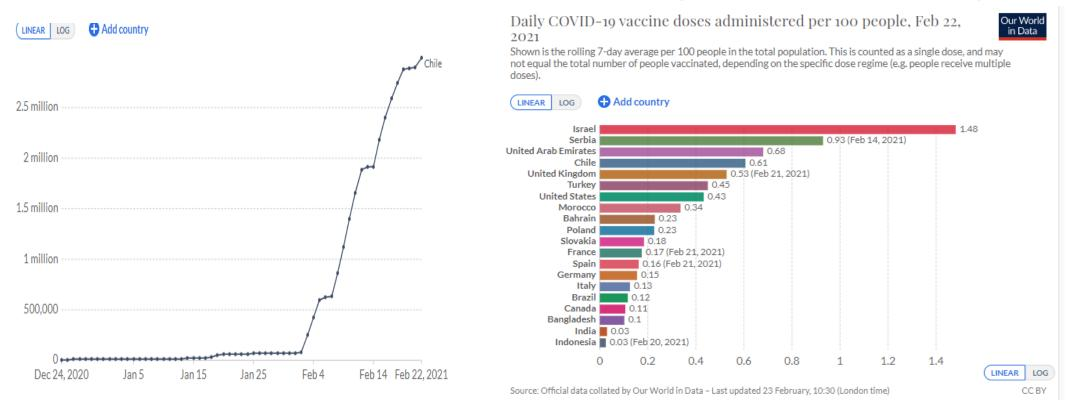
- The US FDA ruled out requiring vaccine manufacturers apply for new **approval for COVID-19 vaccines** that are adapted to target new variants.
- Sanofi said it will help package **Johnson & Johnson's** vaccine at its French factory if European regulators give the shot approval.
- The WHO agreed to establish a fund to compensate people who experience serious side effects of COVID-19 vaccines supplied by the Covax facility.

- Ukraine is poised to start vaccinating its citizens after it received the first batch of Oxford/AstraZeneca doses produced by India's Serum Institute.
- Thailand granted emergency approval for Sinovac's CoronaVac.
- Sinopharm is applying for general use approval in China for a second coronavirus vaccine, this one developed by Sinopharm subsidiary Wuhan Institute of Biological Products.

## **COVID-19 Vaccine**

## Globally, 212.15 million have received vaccinations.

Chile is leading Latin America, and much of the world, in rapid rollout of its vaccination program; 15.4 percent of Chileans have received at least one dose of vaccine. Chile began vaccinations three weeks ago.



Note: This report is based on sources and information deemed to be true and reliable, but Dentons makes no representations to same.

## Markets

# Oil prices rose on Tuesday, underpinned by the likely easing of COVID-19 lockdowns around the world, positive economic forecasts and lower output from the US.

- European shares reversed early gains to trade lower on Tuesday as mixed corporate earnings updates overshadowed a boost from strong commodity prices.
- Asian shares were mixed after a rough day on Wall Street. The Chinese stock benchmark suffered its biggest drop in more than six months on Monday over concerns that the country's rapid recovery from the pandemic could bring on quicker removal of support for asset prices.
- **US tech stocks** fell sharply Monday, sending the Nasdaq down 2.5 percent on rising inflation expectations.

- **Bitcoin** tumbled 17 percent on Tuesday, sparking a sell-off across cryptocurrency markets as investors grew nervous at sky-high valuations and leveraged players took profit.
- Secretary Yellen said that the US Treasury may be able to facilitate climate stress tests on US banks and insurers, but such tests would be unlikely to impose capital requirements or limit dividends.
- **Brazil's markets and currency** slid Monday after President Bolsonaro moved to replace Petrobras's chief executive over a dispute about oil prices, raising fears of more state intervention. Brazil's market regulator CVM announced an investigation into the replacement.

## **Business**

# Facebook will restore Australian news pages after negotiating changes with the government to a proposed law that forces tech giants to pay for media content displayed on their platforms.

- Royal Caribbean lost almost \$6 billion in 2020 but saw some recovery in H2; while cruises remain suspended through April, the company has successfully tapped capital markets for some \$9.3 billion and is looking to an improved outlook in H2 2021.
- **Spotify** will roll out a new, pricier subscription providing better sound quality, but said that it will "tread carefully" on raising base prices.
- Seven **US airlines** said that they would provide international passenger information to the US government to aid in contact tracing, reversing earlier positions.
- A UK court ruled that **Epic Games**, the creator of Fortnite, could not pursue its case against **Apple** for its app store pricing practices in the UK.

- **HSBC** plans to nearly halve its office space globally over the long term as part of a renewed cost-cutting drive set out on Tuesday, in a further sign the COVID-19 pandemic is leading companies to make drastic changes to working patterns.
- **Dominion Voting Systems sued MyPillow** CEO Mike Lindell, alleging defamation for his accusations that the company rigged the 2020 election.
- Battery maker **Enovix Co**rp is poised to go public through a SPAC in a deal valued at \$1.1 billion.
- Electric vehicle start-up **Lucid Motors** has agreed to go public in a \$24 billion deal.

Note: This report is based on sources and information deemed to be true and reliable, but Dentons makes no representations to same.

## How do You Manage Incident Response?

2021 has already seen business disrupted by extreme weather, ransomware attack, the ongoing pandemic and more. The common refrain "It's not if, but when" rings truer than ever for disruptive incidents that will impact business as usual.

Working with Dentons, you can effectively develop an organizational incident-behavior adopted by all your team members. Dentons will help you build muscle memory through tabletop exercises, which are crafted to fit the business strategy of every client.

Our team plays events and incidents of different severities and complexities and accounts for real-world factors such as inconclusive evidence, mistakes by responders, and the business impact of eradication steps. Our tech-savvy lawyers continuously revise the playbooks per the evolving sector-specific threat landscape.

Dentons tabletop sessions are fluid, and designed to enhance preparedness with services, including:

- Ransomware tabletop exercises
- Post-tabletop action reports
- Maturity assessments for preparedness

- Supply-chain attack simulation
- Comprehensive incident response plan
- Threat analysis and monitoring

All interaction with Dentons is attorney-client privileged

To learn more about the bespoke intelligence and risk services from Dentons, contact Karl Hopkins.



## Africa

- The **Rwandan** government eased some COVID-19 restrictions, reopening schools and allowing some businesses to operate at limited capacity.
- **Nigeria's** COVID-19 case count could be in the millions rather than the official tally that puts it in the tens of thousands, a survey by a national public health institute has found.
- Italy's ambassador to the Democratic Republic of the Congo was killed in an attack on a UN convoy.
- **South Africa** police have launched a murder inquiry into the killing of an exiled leading **Rwandan** opposition politician in Cape Town, with the victim's party blaming the crime on Rwanda's government.
- Thousands of protesters marched in Algiers, **Algeria** on Monday to commemorate the two-year anniversary of the anti-government Hirak movement.
- The Ethiopian government called on the African Union to mediate its border conflict with Sudan.
- **Ugandan** opposition political Bobi Wine unveiled an armored vehicle that he will use in public engagements, following multiple instances of violence between Wine's supporters and Ugandan police.
- **Tanzania's** President Magufuli advised his citizens to adopt coronavirus safety measures, apparently bowing to WHO pressure or responding to an un-reported domestic case spike after denying the spread of COVID-19 in the country since April.

## Asia

- A number of Chinese citizens have been detained for comments about soldiers who died in the 2020 China-India border clash. Those detained are being investigated under a 2018 Chinese law banning acts diminishing "heroes and martyrs."
- Rights groups are seeking a court order to prevent **Malaysia** from deporting 1,200 Myanmar nationals.
- Air **New Zealand** will trial a digital travel pass to give airlines and border authorities access to vaccine status and health information.
- The senior Beijing official handling **Hong Kong and Macau** affairs said that Hong Kong must be ruled by "*patriots*." Two Guangdong officials have reportedly joined the leadership of the national security office in Hong Kong, set up by Beijing last year.

Note: This report is based on sources and information deemed to be true and reliable, but Dentons makes no representations to same.



## Europe

• UK Prime Minister Johnson announced that England is set to begin a four-stage exit from lockdown with reopening schools on March 8, after which non-essential shops could open from April 12 and remaining restrictions could be lifted by mid-June. Business groups stressed the need to help sectors that will exit lockdown last. NHS leaders welcomed Johnson's "*data not dates*" framework for the reopening but warned him against allowing public pressure to change this approach.



- EU foreign ministers agreed in principle to sanction at least four Russians over the jailing of Alexei Navalny, the first use of the human rights-focused Magnitsky sanctions regime agreed to in December. The EU criticized China's crackdown on Hong Kong but stopped short of introducing any new sanctions.
- **Georgian** authorities arrested the opposition leader on Tuesday, deepening the South Caucasus country's political rift and plunging yet another ex-Soviet state into crisis.
- One of **Greek's** largest banks agreed to offload a €10.8 billion book of loans to **US** hedge fund Davidson Kempner, as the country's banking sectors seeks to move on from toxic debt and the lingering effects of the financial crisis.



## Middle East

- At least two rockets hit **Iraq's** Green Zone, aiming at the US Embassy.
- Delegates from the **UAE and Qatar** met in Kuwait to discuss advancing the Al Ula Agreement, which ended the four-year Gulf-Qatar dispute.
- UAE state-owned weapons maker EDGE expects to be involved in the supply chain of Lockheed Martin's F-35 war plane if the sale of US planes to the Gulf Arab state goes ahead.
- Israeli courts decided that the corruption trial of Prime Minister Netanyahu will pause until the conclusion of the March elections.
- In Yemen, military officials say that hundreds of fighters have been killed in the Houthi's offensive on Marib province, one of highest death tolls seen in Yemen since 2018.
- A last-minute deal between Iran and the IAEA over snap inspections may create a narrow diplomatic window for engagement between Washington and Tehran on the revival of the JCPOA. Iranian Supreme Leader Khamenei said that Iran may enrich uranium to 60 percent "*if necessary*," apparently resisting US pressure on the nuclear program.



## Americas

- Canada's House of Commons voted to declare that China is committing genocide in Xinjiang. Prime Minister Trudeau's cabinet abstained from the vote; Trudeau's government now faces renewed pressure to follow suit and declare genocide. Today, Trudeau will meet virtually with US President Biden; China-related issues are likely to be discussed.
- The **EU** imposed sanctions on 19 **Venezuelan** officials over election fraud accusations in December's legislative elections.
- The wife of Mexican drug cartel boss Joaquin "El Chapo" Guzman was arrested and charged in the US on Monday with helping her husband continue to run his drug trafficking cartel while he was behind bars.
- **Chile** surpassed 800,000 virus infections, the sixth highest in Latin America, and 20,000 deaths.



## **Americas: US**

- COVID-19 deaths surpassed 500,000, a staggering number for a high-income country with a world class health system. The nation reported its smallest daily increase in new coronavirus cases in more than four months. Hospitalizations dropped to 55,403, the lowest level since early November. Nationally, 44.1 million people have received one or more vaccine doses.
- The House budget committee approved legislation on Biden's \$1.9 trillion relief package, teeing it up for a floor vote later this week. President Biden announced a 14-day exclusive loan program for Paycheck Protection Program applicants with fewer than 20 employees.
- In his confirmation hearing, Biden's Attorney General pick Merrick Garland promised to focus first on Capitol riot **investigations and prosecutions**.
- The Supreme Court blocked former **President Trump's** efforts to prevent a New York prosecutor from obtaining his tax records.
- Analysts warn that the low vaccine acceptance rate in the military poses a risk to US Indo-Pacific deterrence posture, as outbreaks aboard aircraft carriers remain a threat. The Centers for Disease Control and Prevention says that people who have been vaccinated are no longer required to quarantine after exposure to someone infected with the coronavirus, as long as they have received both doses of the vaccine and at least two weeks have passed since the second shot.

## Emerging and Existing Hotspots: Expanding Gulf Influence in the Horn of Africa

By Anni Coonan

In recent years, Gulf Arab states have pursued an increasingly assertive foreign policy in the Horn of Africa. To safeguard a variety of political, economic, and national security interests, the Gulf states - most prominently the United Arab Emirates (UAE), Saudi Arabia, and Qatar - have deepened their relationships and footprints from the Red Sea to the Sahara. Increased Gulf assertiveness has the potential to complicate and amplify the politics and conflicts of the Horn, however, as political and military crises in the region deepen, great power competition persists, and Gulf tensions play out on larger and larger stages.

The Gulf Arab states first turned to the Horn of Africa in earnest following a food price crisis from 2008-2010; seeking to avoid further volatility in food supply chains, Saudi Arabia and the UAE (both of whom still import the majority of their food) began to purchase agricultural lands and water resources in Sudan, Ethiopia, and Eritrea. Today, the UAE and Saudi Arabia primarily see the region as an arena in which to outpace the influence of Iran, Turkey, and political Islam in their neighborhood, while Qatar, which enjoys closer relations with all three groups, attempts to balance itself against its neighbors. It is clear that Iran sees the Horn of Africa as a spillover region for its tensions with the UAE and Saudi Arabia as well: just this month, Israeli and US intelligence confirmed that 15 people

arrested for plotting an attack against the Emirati embassy in Addis Ababa were funded by Tehran. Gulf states also have vested interests in maintaining the free flow of trade in the Red Sea, and in developing their military footprints in the Horn, to enhance their influence in the region and secure a launchpad to mount operations in Yemen, the Red Sea, and the Horn itself. The UAE and Saudi Arabia constructed military bases in Eritrea and Djibouti, respectively, in 2016 and 2017, and the UAE maintains a presence in Somaliland; Saudi Arabia still uses its Djibouti base to stage its operations in Yemen, while the UAE has recently announced that it will scale down its presence in Eritrea after withdrawing from the Yemen war in 2019. In the past two years, Saudi Arabia and the UAE have spearheaded

## Emerging and Existing Hotspots: Expanding Gulf Influence in the Horn of Africa

two regional bodies dedicated to the region - the Red Sea Security Alliance in January of 2019, and the Red Sea Council in January 2020. The Red Sea states, for their part, value Gulf economic investment and alignment on Red Sea security issues.

The Gulf states maintain complicated - and complicating relationships with the Horn of Africa states, and while some have posited that the Gulf states could mediate in ongoing conflicts, their role is likely to be limited. The UAE and Saudi Arabia enjoy some influence in Ethiopia, where a conflict between the central government and the Tigray region has drawn in its neighbors: Eritrea, which has a history of border conflicts with Ethiopia, and Sudan, which has reported an influx of Tigrayan refugees., the UAE and Saudi Arabia enjoy some influence. Both the UAE and Saudi Arabia played a role in the 2018 peace accord between Ethiopia and Eritrea, but have remained largely silent on the Tigray conflict, likely in the hopes that the conflict will burn itself out or, failing that, to avoid picking sides between Ethiopian Prime Minister Abiy Ahmed, with whom both Riyadh and Tehran have close relationships, and Eritrea, where the UAE maintains a military base and other investments. Similarly, Gulf states could play a role in mediating the trilateral

dispute between Ethiopia, Sudan, and Egypt over the Grand Ethiopian Renaissance Dam (GERD), although they have largely let mediation efforts fall to the African Union and other neighbors, again aiming to avoid picking sides or inflaming tensions between their regional allies. Where they do get involved, Gulf involvement has sometimes driven disputes; For example, following the Sudanese coup of 2019, the US asked Riyadh and Abu Dhabi not to undermine the interim civilian government; the central government in Somalia has accused the UAE of meddling in its internal politics and heightening tensions between Mogadishu and the breakaway territory Somaliland, after the UAE planned multiple military bases in Somaliland and an Emirati firm signed contracts with the semiautonomous Somaliland and the Somali Puntland State, which Mogadishu said contravened federal authority.

In addition to regional conflicts, increased Gulf engagement in the Horn ties into broader themes of great power competition in the region. Of course, neither Saudi Arabia, the UAE nor Qatar could be characterized as in competition with China, as all three states have partnered with Beijing in other areas, and China's influence in Africa

## Emerging and Existing Hotspots: Expanding Gulf Influence in the Horn of Africa

is primarily economic via the Belt and Road Initiative (as well as its Djibouti base, which was its first foreign installment and shares a short stretch of coastline with Saudi Arabia and the US). While the Gulf states and China are not overtly competing for political or military influence in the region, Chinese investment may curtail Gulf abilities to use alliances and investment to build their own regional influence and foster an anti-political Islam bloc, and China is expected to deepen its foothold as time goes on.

Gulf states also must contend with Russian influence in the region: Moscow is deepening its engagement throughout the continent via military engagements and arms sales. Last December, Russia signed an agreement to establish a navy base in Port Sudan and is reportedly considering constructing a base in Somaliland's Berbera Port, where the UAE maintains a presence. As with China, the Gulf states do not have a confrontational relationship with Russia (indeed, to the northwest, the UAE and Russia are aligned in support for eastern forces in Libya's civil war) but the Gulf states regard the Horn

of Africa as their neighborhood, not Russia or China's, and will seek to expand their footprint before others can get there. Even as the Horn of Africa becomes an increasingly volatile and crowded region amid the Tigray and GERD disputes, domestic political crisis Somalia, tenuous democratic transition in Sudan, and increasing presence from the Gulf neighbors and great power competitors - Gulf countries will continue to seek to expand there, regarding the region as enduringly central to their own national security and ideological interests.

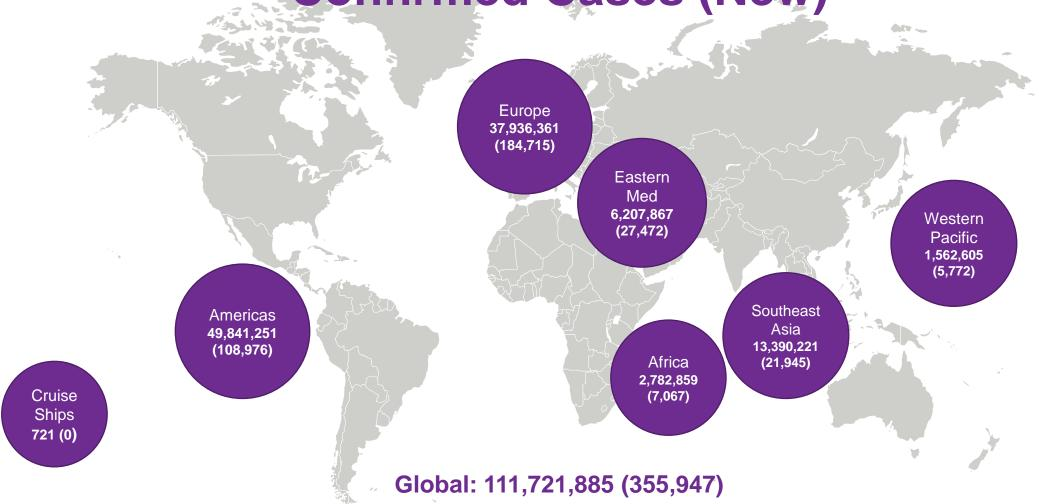


## **Coronavirus Condition Updates**

As of 2100 hours US EDT on February 22, 2021

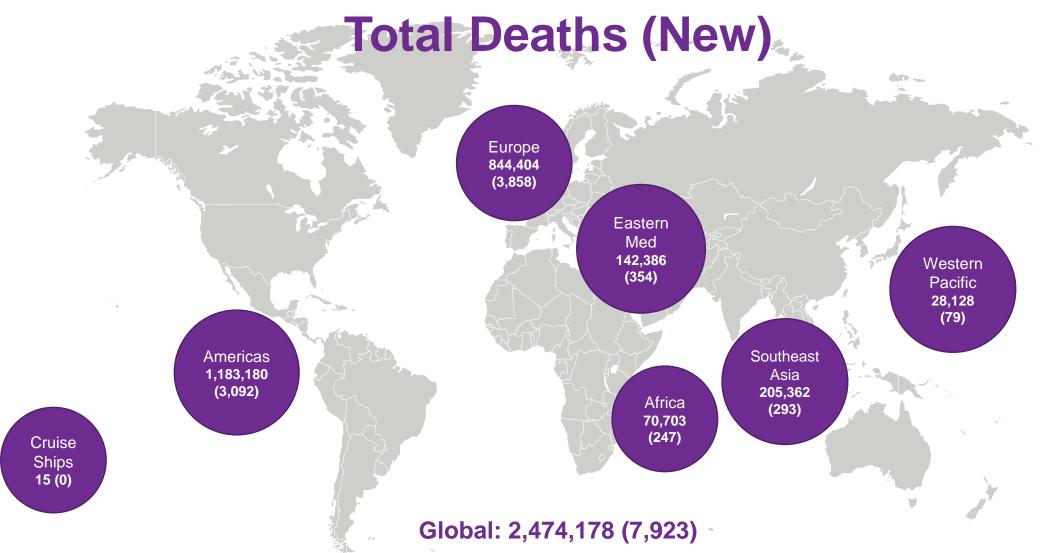


## **Confirmed Cases (New)**



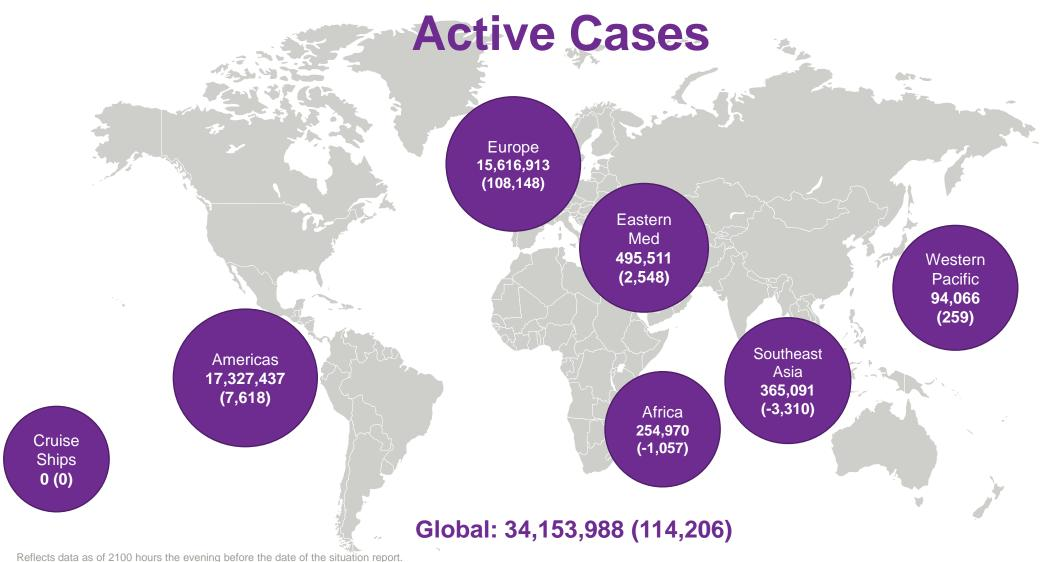
Reflects data as of 2100 hours the evening before the date of the situation report. Data Source: Johns Hopkins University

Note: This report is based on sources and information deemed to be true and reliable, but Dentons makes no representations to same.



Reflects data as of 2100 hours the evening before the date of the situation report. Data Source: Johns Hopkins University

Note: This report is based on sources and information deemed to be true and reliable, but Dentons makes no representations to same.



Data Source: Johns Hopkins University

Note: This report is based on sources and information deemed to be true and reliable, but Dentons makes no representations to same.

### VERY HIGH RISK (>5,000 cases)

### VERY HIGH RISK (>5,000 cases)

| Country     | Active<br>Cases | Confirmed<br>(New) | Deaths<br>(New) | Cases<br>/ 1M<br>Pop. | Deaths<br>/1M<br>Pop | % Daily<br>Change7-<br>Day Av | Country   | Active<br>Cases | Confirmed<br>(New) | Deaths<br>(New) | Cases/<br>1M<br>Pop. | Deaths/<br>1M Pop | % Daily<br>Change7-<br>Day Av |
|-------------|-----------------|--------------------|-----------------|-----------------------|----------------------|-------------------------------|-----------|-----------------|--------------------|-----------------|----------------------|-------------------|-------------------------------|
| US          | 15612635        | 28190159 (56044)   | 500310 (1413)   | 86759                 | 1543                 | 1.76%                         | Ireland   | 188242          | 215743 (686)       | 4137 (1)        | 43380                | 832               | 2.48%                         |
| UK          | 4005903         | 4138233 (10659)    | 120988 (178)    | 60575                 | 1773                 | 1.90%                         | Iran      | 171313          | 1582275 (8263)     | 59572 (89)      | 18684                | 703               | 3.56%                         |
| France      | 3327842         | 3669354 (71814)    | 84764 (1218)    | 55224                 | 1294                 | 3.83%                         | Indonesia | 157148          | 1288833 (10180)    | 34691 (202)     | 4680                 | 126               | 5.04%                         |
| Spain       | 2935959         | 3153971 (20849)    | 67636 (535)     | 67441                 | 1446                 | 2.15%                         | India     | 147306          | 11016434 (10584)   | 156463 (78)     | 7932                 | 113               | 0.82%                         |
| Netherlands | 1045936         | 1075425 (4202)     | 15372 (32)      | 61820                 | 889                  | 2.70%                         | Argentina | 146179          | 2069751 (5417)     | 51359 (161)     | 45526                | 1130              | 1.97%                         |
| Brazil      | 839812          | 10195160 (26986)   | 247143 (639)    | 47756                 | 1158                 | 3.22%                         | Ukraine   | 139155          | 1354545 (3355)     | 26531 (61)      | 30018                | 577               | 2.62%                         |
| Belgium     | 733671          | 755594 (1121)      | 21923 (20)      | 64916                 | 1885                 | 2.13%                         | Czechia   | 120444          | 1157180 (4021)     | 19330 (116)     | 107935               | 1814              | 5.73%                         |
| Sweden      | 618517          | 631166 (0)         | 12649 (0)       | 62245                 | 1247                 | 3.61%                         | Germany   | 118697          | 2399499 (4984)     | 68363 (417)     | 28580                | 819               | 2.19%                         |
| Serbia      | 435245          | 439596 (2956)      | 4351 (14)       | 50444                 | 499                  | 3.95%                         | Honduras  | 96932           | 165737 (642)       | 4024 (28)       | 16500                | 399               | 2.87%                         |
| Italy       | 387903          | 2818863 (9617)     | 95992 (274)     | 46667                 | 1589                 | 3.18%                         | Turkey    | 88938           | 2646526 (8104)     | 28138 (78)      | 31163                | 331               | 1.98%                         |
| Russia      | 363237          | 4130447 (12455)    | 82255 (329)     | 28617                 | 573                  | 2.18%                         | Hungary   | 82649           | 405646 (2623)      | 14347 (48)      | 42060                | 1488              | 4.15%                         |
| Mexico      | 261072          | 2043632 (2252)     | 180536 (429)    | 15726                 | 1388                 | 2.34%                         | Portugal  | 80642           | 798074 (549)       | 16023 (61)      | 78416                | 1574              | 1.38%                         |
| Switzerland | 222717          | 550224 (2449)      | 9907 (20)       | 63277                 | 1139                 | 1.28%                         | Greece    | 80587           | 180672 (870)       | 6321 (24)       | 17389                | 608               | 4.34%                         |
| Poland      | 216097          | 1642658 (3891)     | 42188 (17)      | 43434                 | 1116                 | 3.11%                         | Lebanon   | 80027           | 356614 (1541)      | 4387 (47)       | 52400                | 645               | 4.42%                         |

Data Source: Johns Hopkins University

Note: This report is based on sources and information deemed to be true and reliable, but Dentons makes no representations to same.

### VERY HIGH RISK (>5,000 cases)

### VERY HIGH RISK (>5,000 cases)

| Country               | Active<br>Cases | Confirmed<br>(New) | Deaths<br>(New) | Cases<br>/ 1M<br>Pop. | Deaths<br>/ 1M<br>Pop | % Daily<br>Change7-<br>Day Av | Country     | Active<br>Cases | Confirmed<br>(New) | Deaths<br>(New) | Cases/<br>1M Pop | Deaths/<br>1M Pop | % Daily<br>Change7<br>-Day Av |
|-----------------------|-----------------|--------------------|-----------------|-----------------------|-----------------------|-------------------------------|-------------|-----------------|--------------------|-----------------|------------------|-------------------|-------------------------------|
| Peru                  | 54974           | 1283309 (0)        | 45097 (0)       | 38679                 | 1361                  | 3.49%                         | Cyprus      | 31104           | 33391 (131)        | 230 (1)         | 27527            | 190               | 2.29%                         |
| Norway                | 50152           | 68758 (226)        | 608 (1)         | 12619                 | 112                   | 2.77%                         | Slovakia    | 30915           | 292792 (649)       | 6577 (72)       | 53612            | 1204              | 4.97%                         |
| Dominican<br>Republic | 46870           | 235882 (420)       | 3048 (10)       | 21605                 | 279                   | 2.25%                         | Canada      | 30792           | 854190 (3453)      | 21720 (45)      | 22382            | 572               | 2.55%                         |
| Colombia              | 45994           | 2229663 (3401)     | 58974 (140)     | 43521                 | 1151                  | 1.40%                         | Egypt       | 30187           | 178774 (623)       | 10404 (51)      | 1726             | 100               | 2.43%                         |
| Bolivia               | 45588           | 243176 (884)       | 11470 (29)      | 20576                 | 972                   | 2.48%                         | Philippines | 28488           | 563456 (2287)      | 12094 (6)       | 5098             | 109               | 2.24%                         |
| Bangladesh            | 43302           | 543717 (366)       | 8356 (7)        | 3280                  | 50                    | 0.49%                         | Bulgaria    | 27629           | 238591 (1925)      | 9933 (79)       | 34506            | 1437              | 3.29%                         |
| South Africa          | 41872           | 1504588 (792)      | 49150 (97)      | 25164                 | 822                   | 0.78%                         | Costa Rica  | 27612           | 202674 (996)       | 2782 (19)       | 39553            | 543               | 1.31%                         |
| Israel                | 40008           | 754998 (4955)      | 5596 (19)       | 82087                 | 608                   | 3.27%                         | Jordan      | 26349           | 368278 (4550)      | 4570 (16)       | 35865            | 445               | 5.08%                         |
| Iraq                  | 37761           | 671801 (3864)      | 13295 (23)      | 16466                 | 326                   | 3.74%                         | Uganda      | 25280           | 40221 (8)          | 333 (0)         | 862              | 7                 | 0.41%                         |
| Romania               | 35909           | 781329 (1634)      | 19894 (47)      | 40791                 | 1039                  | 2.31%                         | Pakistan    | 24483           | 573384 (1050)      | 12658 (41)      | 2559             | 56                | 1.62%                         |
| Albania               | 35286           | 101285 (1039)      | 1681 (15)       | 35220                 | 585                   | 7.34%                         | Chile       | 22306           | 803009 (3549)      | 20126 (84)      | 41775            | 1047              | 2.92%                         |
| Malaysia              | 32076           | 285761 (2192)      | 1062 (6)        | 8757                  | 33                    | 6.76%                         | Paraguay    | 21759           | 152658 (940)       | 3080 (15)       | 21235            | 428               | 4.95%                         |
| Algeria               | 31905           | 112094 (177)       | 2964 (3)        | 2527                  | 67                    | 1.07%                         | Nigeria     | 21454           | 152616 (542)       | 1862 (23)       | 729              | 9                 | 3.73%                         |
| Tunisia               | 31768           | 228937 (575)       | 7811 (18)       | 19241                 | 656                   | 2.35%                         | Kazakhstan  | 20947           | 257800 (700)       | 3153 (1)        | 10999            | 134               | 2.27%                         |

Data Source: Johns Hopkins University

Note: This report is based on sources and information deemed to be true and reliable, but Dentons makes no representations to same.

### VERY HIGH RISK (>5,000 cases)

### VERY HIGH RISK (>5,000 cases)

| Country             | Active<br>Cases | Confirmed<br>(New) | Deaths<br>(New) | Cases<br>/1M<br>Pop. | Deaths<br>/ 1M<br>Pop | % Daily<br>Change7-<br>Day Av | Country             | Active<br>Cases | Confirmed<br>(New) | Deaths<br>(New) | Cases/<br>1M Pop | Deaths/<br>1M Pop | % Daily<br>Change7<br>-Day Av |
|---------------------|-----------------|--------------------|-----------------|----------------------|-----------------------|-------------------------------|---------------------|-----------------|--------------------|-----------------|------------------|-------------------|-------------------------------|
| Ecuador             | 20604           | 274968 (295)       | 15547 (11)      | 15434                | 873                   | 2.64%                         | Bosnia              | 10766           | 128661 (1124)      | 5016 (37)       | 39375            | 1535              | 1.96%                         |
| Ethiopia            | 19535           | 153541 (735)       | 2293 (14)       | 1315                 | 20                    | 3.72%                         | Kuwait              | 10758           | 184989 (899)       | 1049 (5)        | 42909            | 243               | 3.49%                         |
| Mozambique          | 19337           | 56160 (517)        | 599 (4)         | 1765                 | 19                    | 9.74%                         | Qatar               | 9917            | 160889 (463)       | 257 (1)         | 57301            | 92                | 1.71%                         |
| Japan               | 18090           | 425725 (737)       | 7541 (56)       | 3372                 | 59                    | 2.02%                         | Panama              | 9892            | 337087 (566)       | 5756 (14)       | 77341            | 1321              | 1.31%                         |
| Kenya               | 16853           | 104306 (105)       | 1827 (4)        | 1913                 | 34                    | 1.24%                         | Latvia              | 9506            | 81793 (274)        | 1546 (4)        | 43678            | 826               | 5.88%                         |
| Austria             | 16436           | 446644 (1270)      | 8397 (11)       | 49410                | 929                   | 2.67%                         | UAE                 | 8338            | 372530 (2105)      | 1140 (15)       | 37375            | 114               | 5.54%                         |
| Finland             | 13399           | 54132 (390)        | 733 (7)         | 9760                 | 132                   | 6.41%                         | Congo<br>(Kinshasa) | 8309            | 25144 (64)         | 700 (0)         | 275              | 8                 | 3.01%                         |
| Malawi              | 12737           | 30942 (200)        | 1021 (8)        | 1591                 | 53                    | 5.69%                         | Jamaica             | 8292            | 21679 (297)        | 399 (3)         | 7300             | 134               | 10.95%                        |
| Estonia             | 12553           | 58445 (829)        | 540 (5)         | 44039                | 407                   | 9.61%                         | Montenegro          | 8158            | 72395 (400)        | 957 (7)         | 115257           | 1524              | 4.28%                         |
| Libya               | 11976           | 130212 (415)       | 2116 (2)        | 18786                | 305                   | 1.93%                         | Belarus             | 8107            | 279456 (1144)      | 1921 (9)        | 29580            | 203               | 3.46%                         |
| Lithuania           | 11531           | 194333 (282)       | 3178 (7)        | 72048                | 1180                  | 1.75%                         | South Korea         | 7714            | 87681 (357)        | 1573 (11)       | 1702             | 30                | 3.83%                         |
| Slovenia            | 11032           | 185014 (247)       | 3784 (8)        | 88986                | 1820                  | 2.83%                         | Oman                | 7484            | 139692 (330)       | 1555 (3)        | 26917            | 300               | 1.50%                         |
| Moldova             | 11013           | 177407 (655)       | 3799 (19)       | 44045                | 943                   | 3.87%                         | Morocco             | 7407            | 481263 (108)       | 8559 (5)        | 12940            | 230               | 0.55%                         |
| West Bank &<br>Gaza | 10958           | 174969 (1334)      | 1986 (10)       | 33795                | 384                   | 3.73%                         | Bahrain             | 7274            | 118530 (721)       | 429 (6)         | 68153            | 247               | 4.17%                         |

Data Source: Johns Hopkins University

Note: This report is based on sources and information deemed to be true and reliable, but Dentons makes no representations to same.

### VERY HIGH RISK (>5,000 cases)

#### HIGH RISK 1,000-5,000 cases)

| Country     | Active<br>Cases | Confirmed<br>(New) | Deaths<br>(New) | Cases<br>/1M<br>Pop. | Deaths<br>/ 1M<br>Pop | % Daily<br>Change7-<br>Day Av | Country      | Active<br>Cases | Confirmed<br>(New) | Deaths<br>(New) | Cases/<br>1M Pop | Deaths/<br>1M Pop | % Daily<br>Change7<br>-Day Av |
|-------------|-----------------|--------------------|-----------------|----------------------|-----------------------|-------------------------------|--------------|-----------------|--------------------|-----------------|------------------|-------------------|-------------------------------|
| Myanmar     | 7246            | 141761 (11)        | 3197 (1)        | 2594                 | 59                    | 0.09%                         | Sri Lanka*   | 4957            | 80517 (518)        | 450 (5)         | 3750             | 21                | 5.08%                         |
| Lesotho     | 6824            | 10466 (5)          | 288 (3)         | 4861                 | 134                   | 2.03%                         | Syria        | 4922            | 15230 (51)         | 1001 (3)        | 857              | 56                | 2.13%                         |
| Ghana       | 6812            | 80759 (506)        | 582 (5)         | 2565                 | 18                    | 5.28%                         | Senegal      | 4857            | 33099 (172)        | 814 (6)         | 1944             | 48                | 5.51%                         |
| Kosovo      | 6737            | 66480 (0)          | 1572 (0)        |                      |                       | 2.80%                         | Botswana     | 4648            | 27721 (1197)       | 300 (46)        | 11637            | 126               | 6.92%                         |
| Venezuela   | 6646            | 136545 (477)       | 1320 (4)        | 4811                 | 47                    | 2.17%                         | Afghanistan  | 4289            | 55617 (13)         | 2433 (1)        | 1409             | 62                | 0.19%                         |
| N Macedonia | 6590            | 99408 (123)        | 3076 (13)       | 47716                | 1476                  | 2.32%                         | El Salvador  | 3104            | 59235 (689)        | 1807 (8)        | 9103             | 278               | 2.05%                         |
| Guatemala   | 6482            | 171289 (119)       | 6306 (24)       | 9449                 | 348                   | 2.28%                         | South Sudan  | 2830            | 6931 (348)         | 87 (1)          | 615              | 8                 | 19.75%                        |
| Uruguay     | 5882            | 53310 (495)        | 583 (9)         | 15312                | 167                   | 7.41%                         | Georgia      | 2811            | 268502 (147)       | 3447 (12)       | 67392            | 865               | 1.04%                         |
| Denmark     | 5868            | 208715 (450)       | 2344 (5)        | 35833                | 404                   | 1.55%                         | Eswatini     | 2747            | 16807 (18)         | 645 (0)         | 14391            | 552               | 1.37%                         |
| Sudan       | 5460            | 30128 (0)          | 1871 (7)        | 632                  | 42                    | 0.65%                         | Luxembourg   | 2613            | 54172 (390)        | 628 (6)         | 85644            | 993               | 2.31%                         |
| Armenia     | 5241            | 170506 (104)       | 3167 (3)        | 57471                | 1067                  | 0.73%                         | Haiti        | 2533            | 12309 (35)         | 247 (0)         | 1071             | 21                | 1.35%                         |
| Australia   | 5143            | 28937 (7)          | 909 (0)         | 1126                 | 35                    | 0.11%                         | Maldives     | 2519            | 18930 (161)        | 60 (0)          | 34629            | 110               | 5.16%                         |
| Zambia      | 5068            | 75027 (524)        | 1031 (11)       | 4009                 | 55                    | 6.37%                         | Malta        | 2471            | 21085 (193)        | 305 (1)         | 47671            | 690               | 5.41%                         |
| Cuba        | 5024            | 45361 (838)        | 300 (4)         | 4006                 | 26                    | 14.01%                        | Saudi Arabia | 2455            | 375333 (327)       | 6466 (5)        | 10674            | 184               | 0.61%                         |

Data Source: Johns Hopkins University

\* Indicates moved down a risk category

Note: This report is based on sources and information deemed to be true and reliable, but Dentons makes no representations to same.

### HIGH RISK (1,000-5,000 cases)

### HIGH RISK (1,000-5,000 cases)

| Country                | Active | Confirmed    | Deaths    | Cases        | Deaths      | % Daily            | Country       | Active | Confirmed  | Deaths  | Cases/ | Deaths/ | % Daily            |
|------------------------|--------|--------------|-----------|--------------|-------------|--------------------|---------------|--------|------------|---------|--------|---------|--------------------|
|                        | Cases  | (New)        | (New)     | / 1M<br>Pop. | / 1M<br>Pop | Change7-<br>Day Av |               | Cases  | (New)      | (New)   | 1М Рор | 1М Рор  | Change7<br>-Day Av |
| Somalia                | 2260   | 6246 (229)   | 208 (6)   | 386          | 13          | 15.58%             | Benin         | 1116   | 5434 (0)   | 70 (0)  | 441    | 6       | 7.27%              |
| Zimbabwe               | 2205   | 35862 (66)   | 1441 (5)  | 2390         | 96          | 1.78%              | Bahamas       | 1111   | 8471 (68)  | 179 (0) | 21409  | 452     | 1.89%              |
| Azerbaijan             | 2163   | 233201 (72)  | 3202 (4)  | 22867        | 314         | 0.43%              | Cote d'Ivoire | 1083   | 32039 (13) | 188 (2) | 1196   | 7       | 2.51%              |
| Croatia                | 2111   | 240017 (72)  | 5449 (20) | 58701        | 1333        | 0.95%              | Thailand      | 1060   | 25504 (0)  | 83 (0)  | 365    | 1       | 3.10%              |
| Namibia                | 2063   | 37742 (259)  | 406 (4)   | 14683        | 158         | 4.02%              |               |        |            |         |        |         |                    |
| Nicaragua              | 2001   | 6398 (0)     | 172 (0)   | 958          | 26          | 0.80%              |               |        |            |         |        |         |                    |
| Cameroon               | 1864   | 33749 (0)    | 523 (0)   | 1251         | 19          | 4.89%              |               |        |            |         |        |         |                    |
| Kyrgyzstan             | 1668   | 85929 (0)    | 1458 (0)  | 13033        | 221         | 0.48%              |               |        |            |         |        |         |                    |
| Mali                   | 1655   | 8306 (7)     | 348 (0)   | 403          | 17          | 0.85%              |               |        |            |         |        |         |                    |
| Nepal                  | 1529   | 273556 (125) | 2061 (0)  | 9282         | 70          | 0.26%              |               |        |            |         |        |         |                    |
| Congo<br>(Brazzaville) | 1479   | 8625 (0)     | 127 (0)   | 1539         | 23          | 2.39%              |               |        |            |         |        |         |                    |
| Burundi                | 1258   | 2034 (3)     | 3 (0)     | 168          | 0           | 9.10%              |               |        |            |         |        |         |                    |
| Gabon                  | 1247   | 13884 (331)  | 76 (1)    | 6145         | 34          | 7.34%              |               |        |            |         |        |         |                    |
| Sierra Leone           | 1169   | 3857 (2)     | 79 (0)    | 477          | 10          | 0.88%              |               |        |            |         |        |         |                    |

Data Source: Johns Hopkins University

Note: This report is based on sources and information deemed to be true and reliable, but Dentons makes no representations to same.



## **US Risk Assessment**

#### VERY HIGH RISK (>5,000 cases)

### VERY HIGH RISK (>5,000 cases)

| State &<br>Territory | Active<br>Cases | Confirmed<br>(New) | Deaths<br>(New) | Cases<br>/1M<br>Pop. | Deaths<br>/1M<br>Pop | % Daily<br>Change7-<br>Day Av | State &<br>Territory | Active<br>Cases | Confirmed<br>(New) | Deaths<br>(New) | Cases/<br>1M Pop. | Deaths/<br>1M Pop | % Daily<br>Change7-<br>Day Av |
|----------------------|-----------------|--------------------|-----------------|----------------------|----------------------|-------------------------------|----------------------|-----------------|--------------------|-----------------|-------------------|-------------------|-------------------------------|
| California           | 3487405         | 3536946 (5100)     | 49541 (196)     | 89151                | 1254                 | 1.29%                         | Kansas               | 283243          | 294080 (865)       | 4602 (29)       | 101011            | 1594              | 1.45%                         |
| Florida              | 1842858         | 1872923 (4151)     | 30065 (159)     | 87203                | 1400                 | 2.24%                         | Connecticut          | 267772          | 275334 (2233)      | 7562 (39)       | 77226             | 2121              | 1.85%                         |
| New York             | 1408321         | 1597969 (6297)     | 46924 (112)     | 84009                | 2423                 | 3.23%                         | South Carolina       | 266464          | 505589 (1440)      | 8332 (8)        | 98197             | 1618              | 3.28%                         |
| Illinois             | 1153062         | 1175568 (1238)     | 22506 (40)      | 92777                | 1776                 | 1.02%                         | Texas                | 232272          | 2606513 (5853)     | 42301 (139)     | 90070             | 1468              | 1.48%                         |
| Georgia              | 970206          | 987041 (1536)      | 16835 (91)      | 92964                | 1586                 | 2.05%                         | Indiana              | 215328          | 656358 (817)       | 12407 (35)      | 97495             | 1843              | 1.02%                         |
| Arizona              | 679114          | 809474 (1507)      | 15505 (0)       | 111211               | 2130                 | 1.34%                         | Alabama              | 202683          | 487520 (677)       | 9592 (0)        | 99429             | 1956              | 1.21%                         |
| New Jersey           | 672126          | 769109 (2704)      | 22874 (16)      | 86590                | 2575                 | 2.82%                         | Oregon               | 150979          | 153135 (317)       | 2156 (1)        | 36307             | 511               | 1.74%                         |
| Virginia             | 511892          | 565270 (1155)      | 7486 (155)      | 66226                | 877                  | 2.43%                         | Rhode Island         | 113866          | 123980 (835)       | 2466 (90)       | 117033            | 2328              | 1.77%                         |
| Missouri             | 483840          | 491902 (413)       | 8062 (3)        | 84530                | 1357                 | 0.84%                         | Michigan             | 92505           | 637928 (1659)      | 16343 (1)       | 63877             | 1636              | 1.18%                         |
| Colorado             | 393037          | 421294 (680)       | 5893 (1)        | 73157                | 1023                 | 1.64%                         | Delaware             | 83722           | 85090 (358)        | 1368 (1)        | 87383             | 1405              | 2.18%                         |
| Maryland             | 359628          | 376966 (611)       | 7732 (17)       | 62353                | 1279                 | 1.40%                         | Pennsylvania         | 79619           | 917565 (1926)      | 23580 (15)      | 71866             | 1852              | 2.06%                         |
| Kentucky             | 346287          | 397526 (529)       | 4460 (13)       | 88978                | 998                  | 2.01%                         | Massachusetts        | 76897           | 570546 (1262)      | 15853 (27)      | 82778             | 2300              | 1.96%                         |
| Washington           | 330105          | 334962 (1168)      | 4857 (35)       | 44414                | 647                  | 2.06%                         | Idaho                | 75832           | 169584 (434)       | 1826 (0)        | 94895             | 1022              | 1.24%                         |
| Nevada               | 286263          | 291145 (173)       | 4882 (10)       | 94523                | 1585                 | 0.83%                         | Wisconsin            | 60915           | 612712 (472)       | 6871 (0)        | 96179             | 1079              | 0.83%                         |

Data Source: Johns Hopkins University

Note: This report is based on sources and information deemed to be true and reliable, but Dentons makes no representations to same.

## **US Risk Assessment**

### VERY HIGH RISK (>5,000 cases)

### VERY HIGH RISK (>5,000 cases)

| State &<br>Territory    | Active<br>Cases | Confirmed<br>(New) | Deaths<br>(New) | Cases<br>/ 1M | Deaths<br>/ 1M | % Daily<br>Change7- | State &<br>Territory | Active<br>Cases    | Confirmed<br>(New) | Deaths<br>(New) | Cases/<br>1M Pop. | Deaths/<br>1M Pop | % Daily<br>Change7- |
|-------------------------|-----------------|--------------------|-----------------|---------------|----------------|---------------------|----------------------|--------------------|--------------------|-----------------|-------------------|-------------------|---------------------|
|                         |                 |                    |                 | Pop.          | Рор            | Day Av              | -                    |                    | , γ                | , ,<br>,        | •                 | •                 | Day Av              |
| Alaska                  | 57448           | 57738 (345)        | 290 (1)         | 75876         | 392            | 2.31%               | West Virginia        | 8795               | 129854 (238)       | 2263 (2)        | 72457             | 1263              | 1.51%               |
| Nebraska                | 54662           | 199045 (96)        | 2047 (0)        | 102897        | 1058           | 0.86%               | Puerto Rico          | 7805               | 99257 (173)        | 1983 (4)        | 52387             | 585               | 1.43%               |
| Ohio                    | 48545           | 955378 (1611)      | 16874 (58)      | 81732         | 1444           | 1.48%               | Minnesota            | 6779               | 479591 (555)       | 6501 (1)        | 85039             | 1153              | 1.13%               |
| New Mexico              | 45283           | 183023 (234)       | 3635 (11)       | 87286         | 1734           | 1.24%               |                      |                    |                    |                 |                   |                   |                     |
| lowa                    | 45280           | 360193 (668)       | 5374 (38)       | 114086        | 1703           | 8.46%               | HIGH R               | ISK ( <sup>,</sup> | 1,000-5,0          | 00 cas          | es)               |                   |                     |
| North Carolina          | 38315           | 844770 (2133)      | 10934 (8)       | 80546         | 1043           | 2.42%               | State &              | Active             | Confirmed          | Deaths          | Cases/            | Deaths/           | % Daily             |
| Maine                   | 30170           | 43594 (97)         | 658 (0)         | 32431         | 490            | 2.10%               | Territory            | Cases              | (New)              | (New)           | 1M Pop.           | 1M Pop            | Change7-<br>Day Av  |
| Hawaii                  | 26980           | 27410 (49)         | 430 (0)         | 19227         | 304            | 1.17%               |                      |                    |                    |                 |                   |                   | -                   |
| Utah                    | 20255           | 367073 (338)       | 1853 (1)        | 114497        | 578            | 1.45%               | Arkansas*            | 4926               | 315759 (245)       | 5363 (6)        | 104632            | 1777              | 0.76%               |
| Mississippi             | 19865           | 290874 (242)       | 6553 (0)        | 97735         | 2202           | 0.99%               | New<br>Hampshire     | 2883               | 73665 (252)        | 1154 (0)        | 54177             | 849               | 3.59%               |
| Louisiana               | 18333           | 424644 (468)       | 9477 (11)       | 91345         | 2039           | 1.00%               | Vermont              | 2649               | 14608 (115)        | 198 (1)         | 23411             | 317               | 5.11%               |
| Tennessee               | 16205           | 766089 (952)       | 11153 (20)      | 112179        | 1633           | 0.98%               | Montana              | 2169               | 98810 (31)         | 1342 (0)        | 92451             | 1256              | 1.29%               |
| Oklahoma                | 15053           | 419853 (499)       | 4203 (22)       | 106105        | 1062           | 1.33%               | South Dakota         | 1933               | 111334 (30)        | 1863 (0)        | 125850            | 2106              | 0.92%               |
| District of<br>Columbia | 10303           | 39755 (107)        | 995 (0)         | 56330         | 1410           | 1.90%               | * Indicates mo       | ved down a         | a risk category    |                 |                   |                   |                     |

Data Source: Johns Hopkins University

Note: This report is based on sources and information deemed to be true and reliable, but Dentons makes no representations to same.

## Contacts

This summary is based on reports sourced from among the 75 countries in which Dentons currently serves clients as well as from firms in other locations, some of which will formally join Dentons later in 2020. We are pleased to share this complimentary summary and contemporaneous assessment, with the caveat that developments are changing rapidly. This is not legal advice, and you should not act or refrain from acting based solely on its contents. We urge you to consult with counsel regarding your particular circumstances.

To read additional analysis, visit the **Dentons Flashpoint portal** for insights into geopolitics and governance; industry and markets; cyber and security; science, health and culture; and economic and regulatory issues.

### **Karl Hopkins**

Partner and Global Chief Security Officer Dentons Washington, DC

D +1 202 408 9225 karl.hopkins@dentons.com

### Melissa Mahle

Senior Analyst Dentons Washington, DC

D +1 202 408 6383 melissa.mahle@dentons.com

